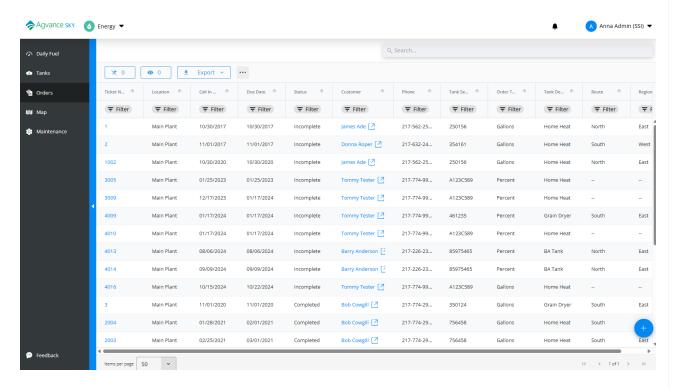
Orders - SKY Energy

Last Modified on 09/12/2025 3:24 pm CDT

Overview

A listing of all Energy Product Delivery Orders (PDO) is available in SKY Energy. The list can be narrowed down by selecting the **Filter** icon and entering a filter criteria or or any grid cell with the search bar located in the header. When typing, the grid will populate based on the text entered. Choose the **Ellipsis** at the top to *Reset Grid* from filtering or *Autofit Columns*.



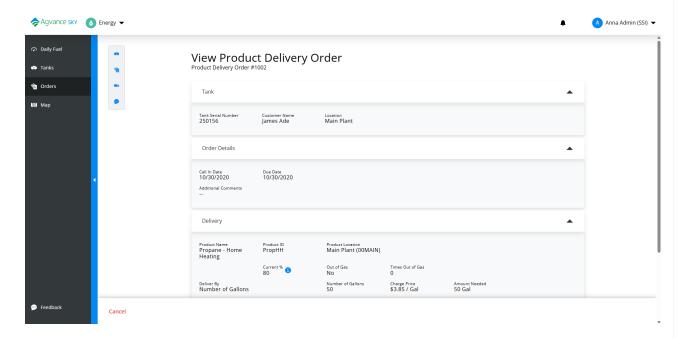
Columns displaying include:

- Ticket Number Formerly known as Call In ID.
- Location
- Call In Date
- Due Date This column defaults to ascending (oldest date at the top).
- Status This column defaults to show Incomplete first.
- Customer
- Phone
- Tank Serial Number
- Order Type
- Tank Description
- Route

Region

Note: Any field without data will show a double dash (--).

A full page view of Product Delivery Order information is available by selecting the *Ticket Number* on the *Orders* grid or from the *Tank History* page.

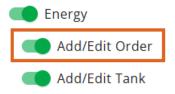


For more information on how to use the Energy Product Delivery Order grid see, Using Grids in Agvance SKY.

To view more Customer details, select the Customer name link to open that specific Customer's SKY Customer *Overview* page. Read more about the **SKY Customer Overview** page.

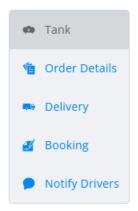
Product Delivery Orders

A user permission required to enable adding Product Delivery Orders within SKY Energy is found at SKY Company Admin / User / Edit User and toggle on Add/Edit Product Delivery Order.



Open SKY Energy / Orders, hover over the blue + icon, and select New Product Delivery Order.

On the New Product Delivery Order page, all fields will appear with sections expanded. The left navigation tree expands view upon hovering, and choosing a section will jump to that area of the form.



Tank

New Product Delivery Order Tank Tank Serial Number 85975465 Customer Name Barry Anderson Location Main Plant Remove Tank

- - Once the Tank has been added, it can be removed and replaced if needed by selecting Remove Tank
 and choosing + Add Tank to select the replacement.

Note: Adding a Tank is required to enter a Product Delivery Order.

Order Details



- Call-in Date Required field that auto fills with the current date.
- Due Date Required field that auto fills with the current date.
- Additional Comments Include comments when creating a PDO for the driver to help with the order once received.

Delivery

Product Name Propane - Home Heating Determine Remaining By Calculated Calculated Charge Price (s/Gal) 3.85

Product Name / Product ID / Product Location

- If a Tank is not selected, the following message displays: Select a Tank to manage delivery options.
- Once a tank is selected, the Product Name, Product ID, and Product Location attached to the Tank will
 display. Using the Change Product button opens a Product search overlay for a new Product selection.
- If there is not a Product attached to the Tank, + Product displays and is mandatory to save an Product Delivery Order.

Determine Remaining By / Current %

- If a tank has a monitor, the *Determine Remaining % By* drop-down will default to *Monitor* with *Current (%)* or optionally choose *Calculated*.
- If a Tank does not have a monitor, the default is *Calculated* and displays in a read-only state with *Estimated* (%). *Estimated* (%) will default to values in the database but can be changed.
- Out of Gas Mark the tank on the as Out of Gas
 - Times Out of Gas Counts how many times the Tank has previously been out of gas.
- Delivery By Defaults to Fill Percent or choose Number of Gallons or Amount of Purchase.
- Delivery Amount (%) / Delivery Amount (Gal) / Amount of Purchase (\$)
 - If Fill Percent is selected, Delivery Amount % displays with an initial value of 0. This can be changed if needed and has a maximum of three numeric characters.
 - If Number of Gallons is selected, Delivery Amount (Gal) displays with an initial value of 0. This can be changed if needed and has a maximum of five numeric characters.
 - If Amount of Purchase is selected, Amount of Purchase (\$) displays with an initial value of 0. This can be changed if needed and has a maximum of four numeric characters.
- Charge Price Price charged per gallon.

Saving or Canceling

Select **Create Order** will save the new Product Delivery Order and route back to the *Orders* list page. A validation banner at the bottom of the screen indicates the order has successfully been saved.

- If any required inputs are empty, the validation banner will display at the top of the page, below the header, calling attention to required inputs.
 - $\circ \ \ A\, Tank\, must\, be\, added.$

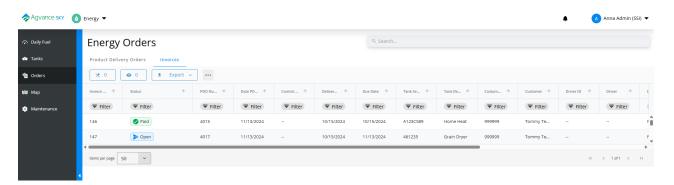
- o Delivery Amount (% or Gal) or Amount of Purchase (\$) must be entered.
- The validation banner and error state of inputs will display until the user selects Create Order after entering required content.

Select **Cancel** to close out and return to the *Orders* screen. If any field was populated, a message displays stating the Tank will not be saved. Select **Discard & Continue** to cancel the Tank or **Go Back** to return to the *Add Product Delivery Order* form.



Invoices

View a listing of Energy Invoices tied to Product Delivery Orders (PDO) on the *Invoices* tab at *SKY / Energy / Orders*. The list can be narrowed down by selecting the **Filter** icon and entering a filter criteria or or any grid cell with the search bar located in the header. When typing, the grid will populate based on the text entered. Choose the **Ellipsis** at the top to *Reset Grid* from filtering or *Autofit Columns*.



Columns displaying include:

- Invoice Number The number tied to the Invoice.
- Status Open (Invoiced), Reversed, Voided and Paid
- PDO Number
- Date PDO Created Date the PDO was created.
- Control Number
- Delivery Date Date of delivery in MM/DD/YYYY format.
- Due Date Due Date of the PDO.
- Tank Serial Number Displays the Tank Serial Number tied to PDO/Invoice.
- Tank Description

- Customer ID
- Customer
- Driver ID Driver ID attached to the tank on the PDO or the driver selected from AME with the PDO.
- **Driver** Name of the Driver attached to the tank on the PDO or the Driver selected from AME with the PDO.
- **Department** Department of the Product on the Invoice.
- **Product ID** Product ID of the Product on the Invoice.
- **Product Name** Product Name of the Product on the Invoice.
- Location ID
- Location Location name.

Note: Any field without data will show a double dash (--).