Futures Month Pricing - SKY Grain

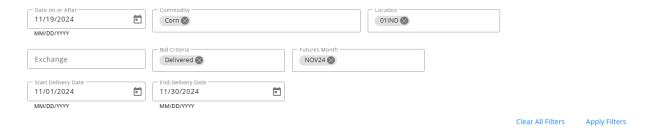
Last Modified on 01/21/2025 10:13 am CST

The Futures Month Pricing tab under Futures in SKY Grain can be used to review and set up Futures Months/Pricing.

Note: Futures Month Pricing is only available to those who have the permission enabled in SKY Admin.

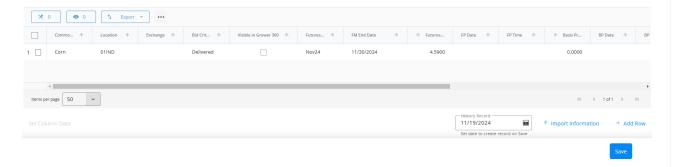
Filtering

Under the *Filtering* section, set the criteria to narrow down the items displaying in the grid below. Once filters are set, select **Apply Filters**. **Clear All Filters** can be selected to reset the filters selected.



Setup Futures Months/Pricing

Futures Months/Pricing is available in this grid. The grid operates much like an Excel spreadsheet. To see more on grid functionality, see **Using Grids in Agyance SKY**.



If using Grower360, the cash bid visibility can be determined with the Visible in Grower360 checkbox.

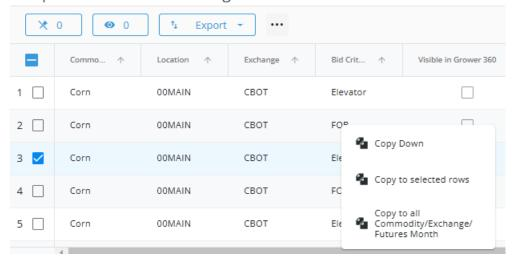
Note: The company must be using Barchart and not DTN for this functionality.

New lines can be added to this grid by selecting + Add Row then double-clicking in a cell to enter *Edit* mode. Once all information has been added, select **Done**.

Right-Click Options

Some right-click options are available within the grid.

Setup Futures Months / Pricing



- Copy Down This copies the highlighted cell to all rows in grid below that cell.
- Copy to selected rows This copies the highlighted cell to rows in the grid that have been checked.
- Copy to all Commodity/Exchange/Futures Month This copies just the highlighted cells to all rows in the grid with the same Commodity/Exchange/Futures Month.

Set Column Data

With at least one row checked, select **Set Column Data** to populate columns in bulk. This is especially helpful if adding multiple rows at a time. Choose the *Set Value* for the *Column* indicated and select **Set Data**.

For FuturesPrice and BasisPrice, options available are Set Price, Increase Price, or Decrease Price. Set Price changes the value in the column to the value entered. Increase and Decrease Price takes into account the current value and increases or decreases that value by the amount entered.

Set Column Data Column Set Value Bid Criteria Delivered Column -Set Value Commodity Corn Column Change to Make BasisPrice Increase Price Increase Price By Set Price Select Another Colu... Increase Price Cancel Set Data Decrease Price

Alternatively, choose **Import Information**. A window displays where one .txt file can be dragged and dropped or choose browse to find the text file. Select **Import** to upload the information to the grid. Be sure to review the data for accuracy.

A History Record date can be set to create a record upon selecting **Save**.

When finished making changes, select ${\bf Save}$ in the bottom right.