## Mobile Energy - Changing Bill Splits

Last Modified on 03/28/2025 3:54 pm CDT

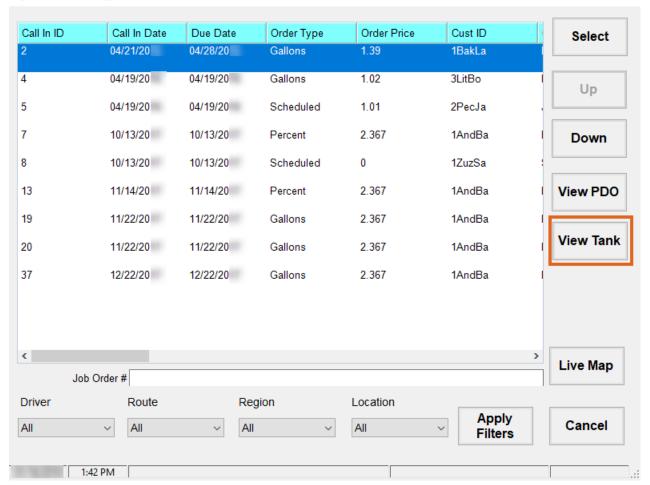
Sometimes a different billing split is needed for a particular delivery than is currently on the tank in Agvance Mobile Energy.

## Setup

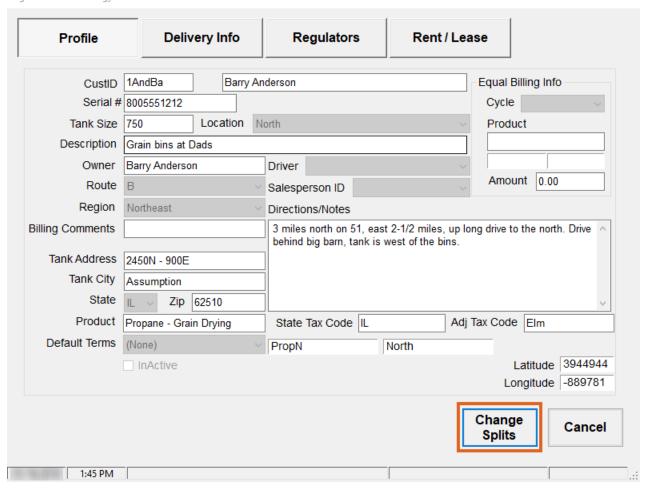
To change the billing split on a tank, start with the View Trip Plan, Single Ticket, or Multi Ticket button.

Select the tank or order and choose View Tank.

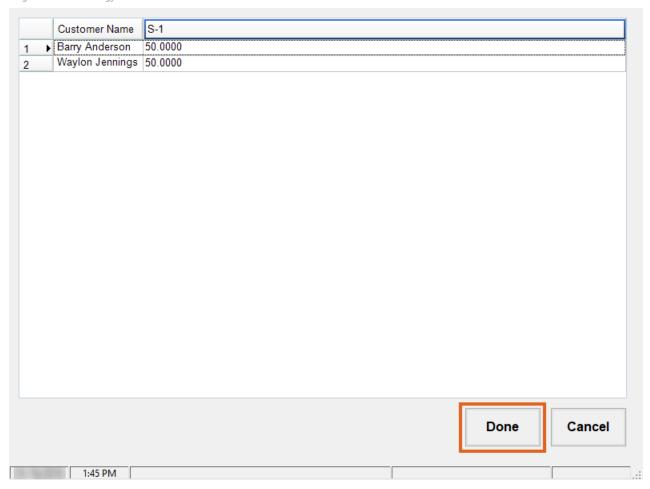
Agvance Mobile Energy - Demo Mode



On the Profile tab, select Change Splits.



Change the percentages as needed for each Customer listed. The percentages must total 100%. Select **Done**.



Back on the *Profile* tab, choose **Cancel** to return to the tank/order list.

Select the tank or order with the edited billing split to continue the transaction.

